


INVESTMENT OUTLOOK

JANUARY 2020



GREEN SHOOTS OF A GLOBAL MINI-CYCLE RECOVERY HAVE ENCOURAGED STRONGER RISK APPETITE AND A BENIGN FORWARD OUTLOOK.

Accommodative monetary policy is supporting global growth while the worldwide manufacturing-driven downturn runs its course. Valuations in many markets already reflect that favorable outlook. Economic and corporate earnings growth will have to deliver well ahead of consensus expectations to enable above-average returns in the year ahead.

JANUARY 2020





MACRO DRIVERS

The phase one trade agreement between the United States and China is a key support to global risk appetite.

page 3



CREDIT

Emerging market credit looks relatively attractive compared to developed markets.

page 4



GOVERNMENTS & CURRENCIES

The odds of a Federal Reserve (Fed) rate hike over the next 12 months are low, which should lead to a somewhat softer US dollar.

page 5



EQUITIES

We expect mid-single-digit earnings growth and modest price-toearnings multiple expansion to drive equity returns.

page 6



POTENTIAL RISKS

US-China trade war escalation or a surprise hawkish shift in Fed rhetoric could quickly derail the global economy's positive trajectory.

page 7



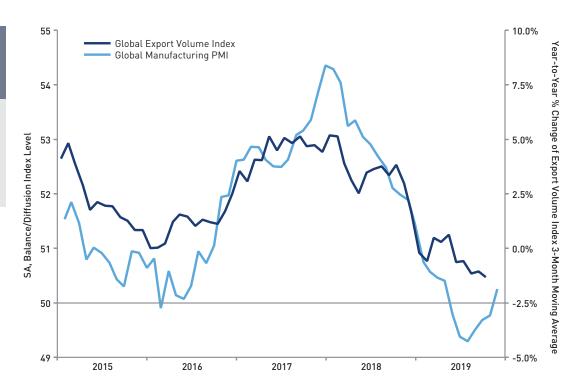
MACRO DRIVERS

The global economy looks to be gaining traction and recession fears seem largely behind us.

- The US-China phase one trade agreement is expected to have a broad positive effect on risk appetite, corporate spending and global manufacturing.
- The global manufacturing slowdown was exacerbated, not caused, by the US-China trade war. The economy
 appears to be exiting this slowdown, and the probability of an extended global mini-cycle recovery is now
 much higher.
- The US-China trade war had limited impact on overall US growth, but the uncertainty and potential for escalation represented a significant risk to corporate decision makers and investors. Now that the uncertainty has abated somewhat, a recovery in capital expenditures would be a welcome development.
- Central banks have been making a solid effort to lower interest rates to support economic growth. The Fed is unlikely to hike interest rates over the next year and is seeking to consistently reach its core inflation target of 2.0% before considering tighter monetary policy in the US.

GLOBAL EXPORT VOLUMES AND MANUFACTURING PMI

Global export volumes are likely to grow at a faster pace now that the global manufacturing PMI is indicating expansion.



Source: Refinitiv Datastream, data as of 12/30/2019.

The purchasing managers' index (PMI) is a measure of the prevailing direction of economic trends in manufacturing.



CREDIT

The global search for yield continues to drive credit spreads lower.

- We expect the operating environment for most corporations to improve at the margin over the course of 2020. We anticipate mid-single-digit profit growth in many regions of the world.
- Investors appear to have an insatiable demand for high-grade income as credit spreads ratchet tighter. High yield spreads in the US, Europe and emerging markets are also tightening on expectations for stable to improving growth.
- The lowest-quality segments of the credit market have been under a bit of pressure as leverage has built up and the probability of defaults has risen. However, broadly speaking, we think corporate health still looks decent.
- Accommodative monetary policy has been a key factor in extending this expansion. Corporations around the world have been taking advantage of low interest rates by borrowing or refinancing existing debt.
- Debt service ratios look manageable in aggregate. That said, we are concerned that valuations within certain sectors of the credit market look stretched based on our debt-to-profit indicators.

GLOBAL CREDIT SPREADS

Emerging market high yield spreads look attractive compared to global peer indices.



Source: Refinitiv Datastream, Bloomberg Barclays, JP Morgan, data as of 1/1/2020.



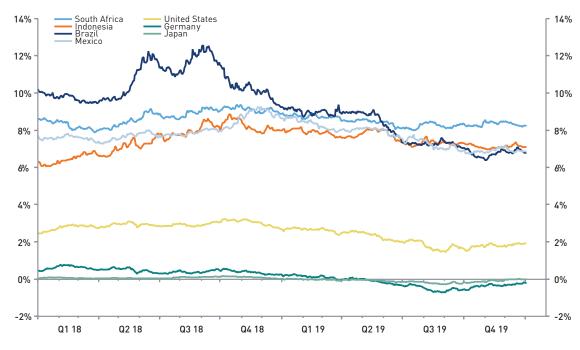
GOVERNMENTS & CURRENCIES

Fed insurance cuts and a steepening US yield curve are easing recession fears.

- Inflation pressure in the US remains nonthreatening and the global growth outlook does not suggest boom times are ahead. Global central banks are likely to stay on the sidelines or ease policy in 2020.
- In this environment, it seems unlikely that global government bond yields will gain much traction. We expect developed market rates to trade in a tight range, with a modest bias higher over the long term.
- An inflation spike would be a big surprise to the bond market. We anticipate moderately higher inflation ahead, but not to a level that would put Fed hikes back on the table.
- Emerging market local-currency debt could be an opportunity for investors looking for income greater than what the US, Europe or Japan will likely offer.
- The US dollar could weaken a bit, especially if growth outside the US starts to accelerate at a relatively faster pace.

LOCAL-CURRENCY GOVERNMENT BOND 10-YEAR YIELDS

EM local-currency government bonds have offered relatively high yields and tend to deliver strong returns when the US dollar weakens.



Source: Refinitiv Datastream, data as of 1/1/2020.



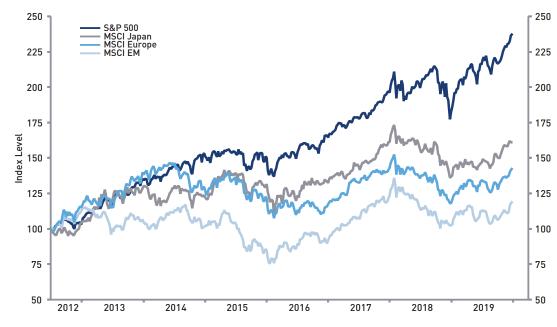
EQUITIES

Earnings growth likely to play a greater role in total return generation in 2020.

- The outlook for corporate earnings and global growth remain critical factors helping to drive equity market performance. We expect mid-single-digit earnings growth across many regions of the world and very modest multiple expansion.
- S&P 500 bottom-up consensus earnings estimates for 2020 are likely too high at 10%, though these estimates are typically revised lower as the year progresses. We believe the S&P is more likely to deliver earnings growth near 6.0% in 2020.
- While uncertainty about US trade policy has diminished, the risk still lingers for corporate decision-makers and investors. A signed phase one deal looks built into market valuations; therefore, re-escalating tension represents a downside risk.
- We believe global equities will be among the best-performing asset classes in 2020 across growth and value styles. We prefer US large-cap equities over global peers in Japan, Europe and emerging markets.

GLOBAL EQUITY RELATIVE PERFORMANCE

A large technology weight helped drive the S&P 500's outperformance relative to global peers.



Source: Refinitiv Datastream, data as of 12/31/2019. June 2012=100.

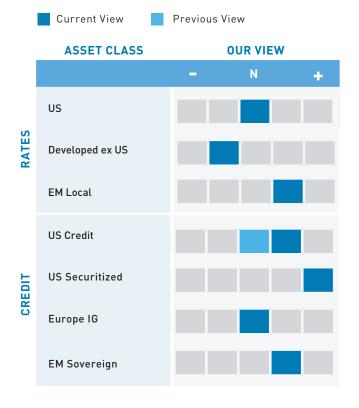


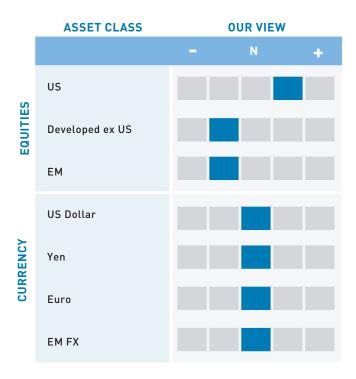
POTENTIAL RISKS

We have green shoots, not deep roots.

- Early signs of a cyclical pickup in the global economy are popping up all over. However, global manufacturing PMI readings still remain at somewhat depressed levels, especially in Europe. We need further progress in the months ahead before the mini-cycle recovery can fully take root.
- Any deterioration in US-China trade relations would be detrimental to our cautiously optimistic view on credit and equity markets.
- The Fed's lower-for-longer messaging is anchoring bond yields in the US, which is, in turn, supporting risk asset valuations. A surprise change in the Fed's tone could derail the economy and financial markets.
- At times, investor exuberance itself has been an indicator that risk markets were near a peak. That does not seem to be the case now, given that a degree of investor skepticism is still evident.

ASSET CLASS OUTLOOK







AUTHOR



CRAIG BURELLE VP, Macro Analyst

Disclosure

This commentary is provided for informational purposes only and should not be construed as investment advice. Any opinions or forecasts contained herein reflect the subjective judgments and assumptions of the authors only and do not necessarily reflect the views of Loomis, Sayles & Company, L.P. Investment recommendations may be inconsistent with these opinions. There is no assurance that developments will transpire as forecasted and actual results will be different. Data and analysis do not represent the actual or expected future performance of any investment product. Information, including that obtained from outside sources, is believed to be correct, but Loomis Sayles cannot guarantee its accuracy. This information is subject to change at any time without notice.

Past performance is no guarantee of future results.

Indices are unmanaged and do not incur fees. It is not possible to invest directly in an index.

Investing involves risk including possible loss of principal.

LS Loomis | Sayles is a trademark of Loomis, Sayles & Company, L.P. registered in the US Patent and Trademark Office.

Additional Notes

This material has been provided for information purposes only to investment service providers or other Professional Clients, Qualified or Institutional Investors and, when required by local regulation, only at their written request. This material must not be used with Retail Investors.

In the E.U. (outside of the UK and France): Provided by Natixis Investment Managers S.A. or one of its branch offices listed below. Natixis Investment Managers S.A. is a Luxembourg management company that is authorized by the Commission de Surveillance du Secteur Financier and is incorporated under Luxembourg laws and registered under n. B 115843. Registered office of Natixis Investment Managers S.A.: 2, rue Jean Monnet, L-2180 Luxembourg, Grand Duchy of Luxembourg. Italy: Natixis Investment Managers S.A., Succursale Italiana (Bank of Italy Register of Italian Asset Management Companies no 23458.3). Registered office: Via San Clemente 1, 20122 Milan, Italy. Germany: Natixis Investment Managers S.A., Zweigniederlassung Deutschland (Registration number: HRB 88541). Registered office: Im Trutz Frankfurt 55, Westend Carrée, 7. Floor, Frankfurt am Main 60322, Germany. Netherlands: Natixis Investment Managers, Nederlands (Registration number 50774670). Registered office: Stadsplateau 7, 3521AZ Utrecht, the Netherlands. Sweden: Natixis Investment Managers, Nordics Filial (Registration number 516405-9601 - Swedish Companies Registration Office). Registered office: Kungsgatan 48 5tr, Stockholm 111 35, Sweden. Spain: Natixis Investment Managers, Sucursal en España. Serrano n°90, 6th Floor, 28006, Madrid, Spain.

In France: Provided by Natixis Investment Managers International – a portfolio management company authorized by the Autorité des Marchés Financies (French Financial Markets Authority - AMF) under no. GP 90-009, and a public limited company (société anonyme) registered in the Paris Trade and Companies Register under no. 329 450 738. Registered office: 43 avenue Pierre Mendès France, 75013 Paris.

In Switzerland: Provided for information purposes only by Natixis Investment Managers, Switzerland Sàrl, Rue du Vieux Collège 10, 1204 Geneva, Switzerland or its representative office in Zurich, Schweizergasse 6, 8001 Zürich.

In the British Isles: Provided by Natixis Investment Managers UK Limited which is authorised and regulated by the UK Financial Conduct Authority (register no. 190258) registered office: Natixis Investment Managers UK Limited, One Carter Lane, London, EC4V 5ER. When permitted, the distribution of this material is intended to be made to persons as described as follows: in the United Kingdom: this material is intended to be communicated to and/or directed at investment professionals and professional investors only; in Ireland: this material is intended to be communicated to and/or directed at only financial services providers which hold a license from the Guernsey Financial Services Commission; in Jersey: this material is intended to be communicated to and/or directed at professional investors only; in the Isle of Man: this material is intended to be communicated to and/or directed at professional investors only; in the Isle of Man: this material is intended to be communicated to and/or directed at professional investors only; in the Isle of Man: this material is intended to be communicated to and/or directed at professional investors only; in the Isle of Man: this material is intended to be communicated to and/or directed at professional investors only; in the Isle of Man: this material is intended to be communicated to and/or directed at only financial Services Authority or insurers authorised under section 8 of the Insurance Act 2008.

In the DIFC: Provided in and from the DIFC financial district by Natixis Investment Managers Middle East (DIFC Branch) which is regulated by the DFSA. Related financial products or services are only available to persons who have sufficient financial experience and understanding to participate in financial markets within the DIFC, and qualify as Professional Clients or Market Counterparties as defined by the DFSA. No other Person should act upon this material. Registered office: Office 504-D, 5th Floor, South Tower, Emirates Financial Towers, PO Box 118257, DIFC, Dubai, United Arab Emirates.

In Japan: Provided by Natixis Investment Managers Japan Co., Ltd., Registration No.: Director-General of the Kanto Local Financial Bureau (kinsho) No. 425. Content of Business: The Company conducts discretionary asset management business and investment advisory and agency business as a Financial Instruments Business Operator. Registered address: 1-4-5, Roppongi, Minato-ku, Tokyo.

In Taiwan: Provided by Natixis Investment Managers Securities Investment Consulting (Taipei) Co., Ltd., a Securities Investment Consulting Enterprise regulated by the Financial Supervisory Commission of the R.O.C. Registered address: 34F., No. 68, Sec. 5, Zhongxiao East Road, Xinyi Dist., Taipei City 11065, Taiwan (R.O.C.), license number 2018 FSC SICE No. 024, Tel. +886 2 8789 2788.

In Singapore: Provided by Natixis Investment Managers Singapore (name registration no. 53102724D) to distributors and institutional investors for informational purposes only. Natixis Investment Managers Singapore is a division of Ostrum Asset Management Asia Limited (company registration no. 199801044D). Registered address of Natixis Investment Managers Singapore: 5 Shenton Way, #22-05 UIC Building, Singapore 068808.

In Hong Kong: Provided by Natixis Investment Managers Hong Kong Limited to institutional/corporate professional investors only.

In Australia: Provided by Natixis Investment Managers Australia Pty Limited (ABN 60 088 786 289) (AFSL No. 246830) and is intended for the general information of financial advisers and wholesale clients only.

In New Zealand: This document is intended for the general information of New Zealand wholesale investors only and does not constitute financial advice. This is not a regulated offer for the purposes of the Financial Markets Conduct Act 2013 (FMCA) and is only available to New Zealand investors who have certified that they meet the requirements in the FMCA for wholesale investors. Natixis Investment Managers Australia Pty Limited is not a registered financial service provider in New Zealand.

In Latin America: Provided by Natixis Investment Managers S.A.

In Uruguay: Provided by Natixis Investment Managers Uruguay S.A., a duly registered investment advisor, authorised and supervised by the Central Bank of Uruguay. Office: San Lucar 1491, oficina 102B, Montevideo, Uruguay, CP 11500. The sale or offer of any units of a fund qualifies as a private placement pursuant to section 2 of Uruguayan law 18,627.

In Colombia: Provided by Natixis Investment Managers S.A. Oficina de Representación (Colombia) to professional clients for informational purposes only as permitted under Decree 2555 of 2010. Any products, services or investments referred to herein are rendered exclusively outside of Colombia. This material does not constitute a public offering in Colombia and is addressed to less than 100 specifically identified investors.

In Mexico: Provided by Natixis IM Mexico, S. de R.L. de C.V., which is not a regulated financial entity, securities intermediary, or an investment manager in terms of the Mexican Securities Market Law (Ley del Mercado de Valores) and is not registered with the Comisión Nacional Bancaria y de Valores (CNBV) or any other Mexican authority. Any products, services or investments referred to herein that require authorization or license are rendered exclusively outside of Mexico. While shares of certain ETFs may be listed in the Sistema Internacional de Cotizaciones (SIC), such listing does not represent a public offering of securities in Mexico, and therefore the accuracy of this information has not been confirmed by the CNBV. Natixis Investment Managers is an entity organized under the laws of France and is not authorized by or registered with the CNBV or any other Mexican authority. Any reference contained herein to "Investment Managers" is made to Natixis Investment Managers and/or any of its investment management subsidiaries, which are also not authorized by or registered with the CNBV or any other Mexican authority.

The above referenced entities are business development units of Natixis Investment Managers, the holding company of a diverse line-up of specialised investment management and distribution entities worldwide. The investment management subsidiaries of Natixis Investment Managers conduct any regulated activities only in and from the jurisdictions in which they are licensed or authorized. Their services and the products they manage are not available to all investors in all jurisdictions. It is the responsibility of each investment service provider to ensure that the offering or sale of fund shares or third party investment services to its clients complies with the relevant national law.

The provision of this material and/or reference to specific securities, sectors, or markets within this material does not constitute investment advice, or a recommendation or an offer to buy or to sell any security, or an offer of any regulated financial activity. Investors should consider the investment objectives, risks and expenses of any investment carefully before investing. The analyses, opinions, and certain of the investment themes and processes referenced herein represent the views of the portfolio manager(s) as of the date indicated. These, as well as the portfolio holdings and characteristics shown, are subject to change. There can be no assurance that developments will transpire as may be forecasted in this material. Past performance information presented is not indicative of future performance.

Although Natixis Investment Managers believes the information provided in this material to be reliable, including that from third party sources, it does not guarantee the accuracy, adequacy, or completeness of such information. This material may not be distributed, published, or reproduced, in whole or in part.

All amounts shown are expressed in USD unless otherwise indicated.

JANUARY 2020