

As inflation continues to trend lower, most central banks appear to be done hiking interest rates.

The European Central Bank (ECB) and Bank of England (BoE) seem content to hold policy rates near current levels, even with real growth near 0%. The Federal Reserve (Fed) has indicated rate

cuts will likely be its next move. We believe 25 basis point cuts are likely in June, September and December 2024. Our view is less aggressive than what fed funds futures pricing suggests.

The interest rate outlook is a critical driver of our economic and investment views. Globally, monetary policies have been restrictive and growth rates have moved lower. We believe the United States can avoid recession, at least for the next few quarters, but continental Europe may not.



PAGE 3 Macro Drivers

Inflation should continue to drive monetary policy decisions, but we are also keenly focused on corporate profits returning to growth, particularly in the US.

PAGE 4 Corporate Credit

As we enter 2024, spreads on US and European corporate credit are tight, particularly in this late stage of the credit cycle.

PAGE 5 Government Debt & Policy

We think government bond yields have most likely peaked for this cycle.

PAGE 6 Currencies

In our view, emerging market (EM) currencies could start to outperform the US dollar more broadly as a soft landing plays out in the United States.

PAGE 7 Equities

Typical of early forecasts, consensus 2024 earnings growth estimates for the S&P 500 Index were very robust in early December.

PAGE 8 Potential Risks

We have grown more optimistic about the economy. Risk assets largely reflect expected economic progress and valuations across most markets have risen.

PAGE 8 Asset Class Outlook

We are constructive on duration and neutral on credit. We would look to add growth equity exposure on weakness.



3



Macro Drivers

Our core belief is that corporate profits drive the credit cycle. A downturn is less likely now that the US earnings recession is over.

- At the start of 2024, domestic inflation is slowing broadly and the Fed appears willing to pivot toward fed funds rate cuts by mid-2024.
- If the fed funds rate remains stable while inflation is coming down, then monetary policy is technically becoming more restrictive something the Fed wants to avoid this late in the cycle with economic growth below trend.
- While somewhat rare historically, we believe that a soft landing is occurring in the US, with US real economic growth positive, unemployment relatively stable and core inflation moving toward 2.5% by mid-2024.
- We believe this can be achieved so long as year-over-year corporate profit growth comes through in the mid-single-digit range, which is actually lower than current Bloomberg consensus.
- In our opinion, companies are likely to retain workers so long as profits are on the rise, making widespread layoffs unlikely.

THE EARNINGS RECESSION WAS NOT DEEP ENOUGH TO DRIVE THE CREDIT CYCLE INTO DOWNTURN We believe earnings should grow 6.0% in 2024, below Bloomberg consensus of 11.0%. Source: Bloomberg, as of 18 December 2023.



This material is for informational purposes only and should not be construed as investment advice. Information obtained from outside sources is believed to be correct, but Loomis Sayles cannot guarantee its accuracy. This material cannot be copied, reproduced or redistributed without authorization.

Past market experience is no guarantee of future results.

JANUARY 2024



Corporate Credit

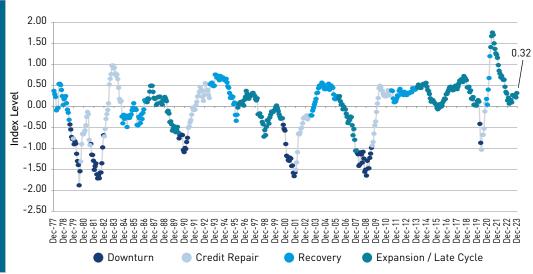
With spread compression less likely, we believe that investors should be able to harvest a potential yield advantage that corporate bonds offer relative to Treasurys.

- Current valuations, in terms of spread in excess of US Treasury yields, may not look attractive, but we think yields on corporate credit do look compelling.
- We are not anticipating a default wave. Therefore, a nearly 8.0% yield on US high yield credit could be an opportunity for equity-like returns. Investors less willing to move lower in credit quality could turn to investment grade corporates yielding about 5.0%.
- The proprietary quantitative and fundamental frameworks we utilize, such as our Credit Health Index (CHIN), recently turned higher and have been signaling the US economy is firmly in late cycle expansion—not downturn.
- The same quantitative-based framework estimates an annual high yield default rate of just 2.2%. While
 expected defaults have been low relative to history, we find that the estimate has been consistently rising.
- Bottom-up, industry-specific fundamental analysis from our deep bench of senior credit analysts filters
 into our process through our proprietary Credit Analyst Diffusion Indices (CANDIs). This survey-based
 framework recently suggested that key fundamentals, such as profit margins and pricing power, are
 improving—albeit from the weak levels of the 2023 earnings recession.
- We welcome these indicators of corporate health improvement and believe much of this positive expectation has already been priced into credit markets.

THE CHIN REPRESENTS
A WEIGHTED BASKET OF
INDICATORS THAT HAVE
STATISTICALLY HIGH
CORRELATION TO MOVEMENTS
IN THE CREDIT CYCLE

We are noticing positive change in corporate health across a number of our frameworks.

Source: Loomis Sayles, monthly data shown from of 1 December 1977 to 18 December 2023.



Charts are illustrative for presentation purposes only as a sampling of risk management tool output. Some or all of this information on these charts may be dated, and, therefore, should not be used as a basis to purchase or sell any securities. The information is not intended to represent any actual portfolio managed by Loomis Sayles. Views and opinions expressed reflect the current opinions of the QRRA team, and views are subject to change at any time without notice. Other industry analysts and investment personnel may have different views and opinions. Markets may behave very differently than history suggests, it is not possible for any methodology to accurately identify and interpret all relevant market events. See Endnotes for Credit Cycle Regime Periods and CHIN definition.

4

¹ Sources: Bloomberg Corporate High Yield Index yield to worst and Bloomberg US Aggregate Corporate Bond Index yield to worst as of 19 December 2023.

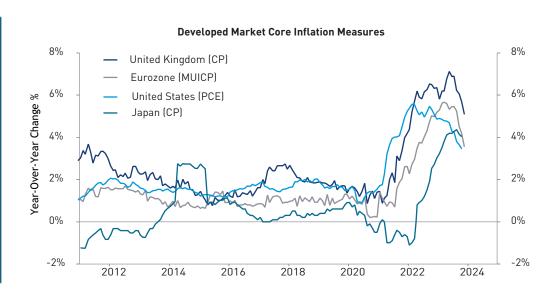


Government Debt & Policy

Central banks around the world have their own timelines, but we believe rate hiking cycles are broadly in the rearview.

- Inflation rates are well off their highs in developed and emerging economies now that supply chain issues have normalized.
- As an ongoing critical policy driver, we believe inflation will likely dictate just how much central banks can reduce rates.
- We think developed market longer-term yields could slide lower in 2024. We are constructive on US duration and expect the 10-year yield to find fair value around 3.5% by fall 2024.
- We do not think the US Treasury's anticipated large debt issuance will meaningfully influence the direction of interest rates.
- We think market focus will likely gravitate toward potential US presidential election outcomes in the second quarter as potential policy shifts become a bit clearer.
- We believe in the Fed's independence and do not think politics will enter its calculus with respect to interest rate policy. The Fed's dual mandate will continue to be its most important objective regardless.

INFLATION SHOULD CONTINUE TO COOL AS ECONOMIC GROWTH SLOWS We believe inflation will continue to decline in 2024, allowing central banks to cut rates. Source: LSEG Datastream, as of 18 December 2023.



This material is for informational purposes only and should not be construed as investment advice. Information obtained from outside sources is believed to be correct, but Loomis Sayles cannot guarantee its accuracy. This material cannot be copied, reproduced or redistributed without authorization.

5



Currencies

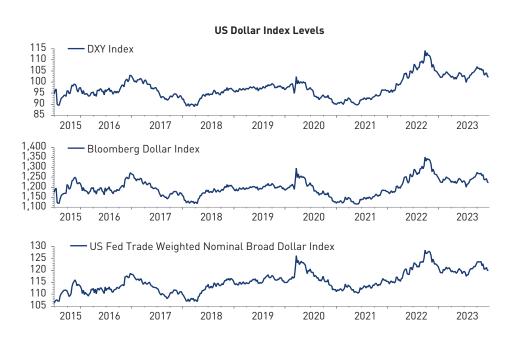
We anticipate easier financial conditions in the US, especially when the Fed starts to ease interest rates. Typically, such an environment fosters US dollar weakness.

- The ECB and the BoE may hold policy rates steady, while the Fed begins to cut the fed funds rate. The resulting short-term rate differentials could lead to euro and pound sterling strength in early 2024.
- We believe that developed market currencies could outperform the US dollar in early 2024, but perhaps not for the entire year. At some point in the second half of 2024, the ECB and BoE are likely to cut policy rates too, recognizing that inflation has come down and economic growth is slowing.
- Our outlook on EM currencies has shifted. We think a weaker US dollar regime could bolster EM currency returns, particularly those with relatively higher interest rates than that of the US.
- Most foreign currencies should outperform the US dollar given our view that the current phase of the credit cycle is not coming to an end. The downturn phase is likely next, but we do not expect it to occur over the next six months—perhaps not even in 2024.
- EM local-currency bonds have the potential for carry above that of high-grade US fixed income as well as favorable currency performance. We think local currency 10-year bonds in Brazil, South Africa and Mexico could be attractive.
- We think US dollar indices should continue to trade with a weak tone now that the Fed hiking cycle appears to be over.

THE US DOLLAR COULD
CONTINUE TO TRADE
LOWER, ESPECIALLY IF
THE ECB AND BOE HOLD
STEADY WHILE THE
FED CUTS

After being very selective in
2023, we are considering EM
currencies more broadly.

Source: Bloomberg, Federal
Reserve, data as of 18
December 2023.



6

This material is for informational purposes only and should not be construed as investment advice. Information obtained from outside sources is believed to be correct, but Loomis Sayles cannot guarantee its accuracy. This material cannot be copied, reproduced or redistributed without authorization.

Past market experience is no guarantee of future results.

JANUARY 2024



Equities

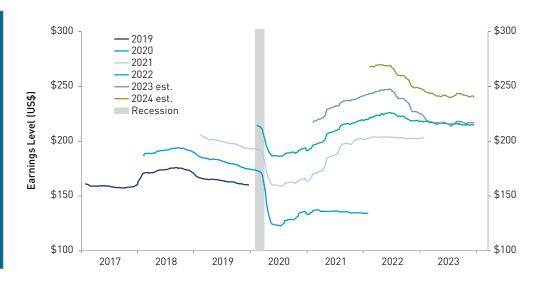
We believe that a strong recovery in EM earnings could occur after the weak stretch of the past several quarters of 2023.

- There is a very high probability that second-quarter 2023 results marked the trough in S&P 500 Index year-over-year earnings per share (EPS). Overall, we expect S&P EPS growth to be flat for 2023.
- A stable-to-lower interest rate environment and less upward wage pressure should help corporate bottom lines, in our view. The Loomis Sayles equity sector team currently forecasts 2024 EPS growth of 6.0%.
- Trailing 12-month profit margins showed improvement with a definitive move higher. But with slowing
 economic growth and less inflation, we believe the average top-line growth will likely be harder to generate.
 We do not see an obvious catalyst to drive meaningful profit margin expansion, but in our opinion, stabilization is fine.
- Going into December, the Russell 1000 Growth Index reported a wide margin of year-to-date outperformance relative to the Russell 2000 Index and the S&P Small Cap 600 Index. However, market breadth has been improving recently and we believe that this may continue in early 2024.
- From a sector perspective within the S&P 500 Index, mega-cap technology companies and technology-like businesses accounted for the significant outperformance. Communication services and consumer discretionary sectors have also performed well, which offers a positive forward-looking signal with respect to the credit cycle. For equity market performance to broaden, we think small-cap companies, and those in less-defensive sectors, will need to advance.

BOTTOM-UP CONSENSUS EARNINGS ESTIMATES SUGGEST 11% GROWTH IN 2024, WHICH WE FIND TOO OPTIMISTIC

We expect GDP growth to be below trend and earnings to grow in the mid-single-digits range.

Source: I/B/E/S – The Institutional Broker's Estimate System, as of 18 December 2023.



This material is for informational purposes only and should not be construed as investment advice. Information obtained from outside sources is believed to be correct, but Loomis Sayles cannot guarantee its accuracy. This material cannot be copied, reproduced or redistributed without authorization.

Past performance is no guarantee of future results.

JANUARY 2024 7



Potential Risks

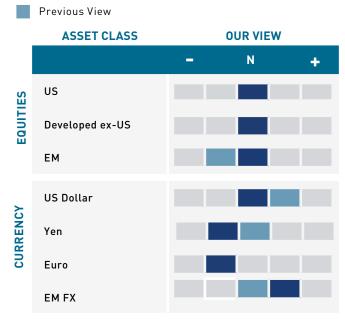
We have grown more optimistic about the economy. Risk assets largely reflect expected economic progress and valuations across most markets have risen.

- Our core view is that the global economy is slowly weakening as a result of fierce monetary tightening.
 We suspect the downturn phase of the credit cycle is further out on the horizon. That said, we are wary of discounting potential downturn signals, such as curve inversions and significant declines in leading economic indicators.
- Traditional recession signals are flashing and have been for several months. There is the possibility that a downturn and broader recession could occur in 2024.
- In such a case there would be meaningful corrections across credit and equity markets which have already largely discounted a soft landing scenario.
- We believe the probability of a soft landing is quite high, and therefore see markets as fairly priced—offering
 carry in credit markets but not much potential for spread compression.
- Our big-picture view includes lower global interest rates, which could favor long-duration positioning relative to benchmarks. In such a scenario, the risks would be higher and stickier inflation, which would likely keep central bank policies tighter for longer.
- A profit growth recovery is also key to the soft landing. If the recovery to date proves to be a blip, then there is the potential for layoffs, which could hit consumption and potentially drive an economic contraction.

Asset Class Outlook

We are constructive on duration and neutral on credit. We would look to add growth equity exposure on weakness.





31 Dec 2013



AUTHOR



CRAIG BURELLEGlobal Macro Strategist,
Credit

Credit Cycle Regime Periods

RECOVERY

	START	END	
EXPANSION/LATE CYCLE	1 Apr 1997 1 Mar 2006 1 Jan 2014 1 Apr 2021	31 Aug 2000 31 Dec 2007 28 Feb 2020 Present	
DOWNTURN	1 Sep 2000 1 Jan 2008 1 Mar 2020	30 Nov 2001 30 Jun 2009 30 Apr 2020	
CREDIT REPAIR	1 Dec 2001 1 Jul 2009 1 May 2020	30 May 2003 31 May 2011 31 Oct 2020	
	1 Jun 2003	28 Feb 2006	

1 Jun 2011

Disclosure

The Credit Health Index (CHIN) is a macro tool created by Loomis Sayles. The CHIN is currently managed by the Loomis Sayles QRRA team. It is proprietary framework that utilizes a combination of macro, financial market and policy variables to project US corporate health. A higher reading indicates stronger corporate health whereas a lower reading indicates weaker corporate health.

This marketing communication is provided for informational purposes only and should not be construed as investment advice. Any opinions or forecasts contained herein reflect the subjective judgments and assumptions of the authors only and do not necessarily reflect the views of Loomis, Sayles & Company, L.P. Investment recommendations may be inconsistent with these opinions. There is no assurance that developments will transpire as forecasted and actual results will be different. Data and analysis do not represent the actual or expected future performance of any investment product. Information, including that obtained from outside sources, is believed to be correct, but Loomis Sayles cannot guarantee its accuracy. This information is subject to change at any time without notice.

Past performance is no guarantee of future results.

Any investment that has the possibility for profits also has the possibility of losses, including the loss of principal.

Diversification does not ensure a profit or guarantee against a loss.

Market conditions are extremely fluid and change frequently.

Commodity, interest and derivative trading involves substantial risk of loss.

Indices are unmanaged and do not incur fees. It is not possible to invest directly in an index.

LS Loomis | Sayles is a trademark of Loomis, Sayles & Company, L.P. registered in the US Patent and Trademark Office.



In the E.U. (outside of the UK and France): Provided by Natixis Investment Managers S.A. or one of its branch offices listed below. Natixis Investment Managers S.A. is a Luxembourg management company that is authorized by the Commission de Surveillance du Secteur Financier and is incorporated under Luxembourg laws and registered under n. B 115843. Registered office of Natixis Investment Managers S.A.: 2, rue Jean Monnet, L-2180 Luxembourg, Grand Duchy of Luxembourg. Italy: Natixis Investment Managers S.A., Succursale Italiana (Bank of Italy Register of Italian Asset Management Companies no 23458.3). Registered office: Via San Clemente 1, 20122 Milan, Italy. Germany: Natixis Investment Managers S.A., Zweigniederlassung Deutschland (Registration number: HRB 88541). Registered office: Im Trutz Frankfurt 55, Westend Carrée, 7. Floor, Frankfurt am Main 60322, Germany. Netherlands: Natixis Investment Managers, Néderlands (Registration number 50774670). Registered office: Stadsplateau 7, 3521AZ Utrecht, the Netherlands. Sweden: Natixis Investment Managers, Nordics Filial (Registration number 516405-9601 - Swedish Companies Registration Office). Registered office: Kungsgatan 48 5tr, Stockholm 111 35, Sweden. Spain: Natixis Investment Managers, Sucursal en España. Registered office: Serrano n°90, 6th Floor, 28006 Madrid, Spain. Belgium: Natixis Investment Managers S.A., Belgian Branch, Gare Maritime, Rue Picard 7, Bte 100, 1000 Bruxelles, Belgium. In France: Provided by Natixis Investment Managers International – a portfolio management company authorized by the Autorité des Marchés Financiers (French Financial Markets Authority - AMF) under no. GP 90-009, and a public limited company registered in the Paris Trade and Companies Register under no. 329 450 738. Registered office: 43 avenue Pierre Mendès France, 75013 Paris. In Switzerland: Provided by Natixis Investment Managers, Switzerland Sàrl, Rue du Vieux Collège 10, 1204 Geneva, Switzerland or its representative office in Zurich, Schweizergasse 6, 8001 Zürich. In the British Isles: Provided by Natixis Investment Managers UK Limited which is authorised and regulated by the UK Financial Conduct Authority (register no. 190258) - registered office: Natixis Investment Managers UK Limited, One Carter Lane, London, EC4V 5ER. When permitted, the distribution of this material is intended to be made to persons as described as follows: in the United Kingdom: this material is intended to be communicated to and/or directed at investment professionals and professional investors only; in Ireland: this material is intended to be communicated to and/or directed at professional investors only; in Guernsey: this material is intended to be communicated to and/or directed at only financial services providers which hold a license from the Guernsey Financial Services Commission; **in Jersey**: this material is intended to be communicated to and/or directed at professional investors only; **in the Isle of Man**: this material is intended to be communicated to and/or directed at only financial services providers which hold a license from the Isle of Man Financial Services Authority or insurers authorised under section 8 of the Insurance Act 2008. In the DIFC: Provided in and from the DIFC financial district by Natixis Investment Managers Middle East (DIFC Branch) which is regulated by the DFSA. Related financial products or services are only available to persons who have sufficient financial experience and understanding to participate in financial markets within the DIFC, and qualify as Professional Clients or Market Counterparties as defined by the DFSA. No other Person should act upon this material. Registered office: Unit L10-02, Level 10, ICD Brookfield Place, DIFC, PO Box 506752, Dubai, United Arab Emirates. In Taiwan: Provided by Natixis Investment Managers Securities Investment Consulting (Taipei) Co., Ltd., a Securities Investment Consulting Enterprise regulated by the Financial Supervisory Commission of the R.O.C. Registered address: 34F., No. 68, Sec. 5, Zhongxiao East Road, Xinyi Dist., Taipei City 11065, Taiwan (R.O.C.), license number 2020 FSC SICE No. 025, Tel. +886 2 8789 2788. In Singapore: Provided by Natixis Investment Managers Singapore Limited (company registration no. 199801044D) to distributors and institutional investors only. In Hong Kong: Provided by Natixis Investment Managers Hong Kong Limited to institutional/corporate professional investors only. In Australia: Provided by Natixis Investment Managers Australia Pty Limited (ABN 60 088 786 289) (ÁFSL No. 246830) and is intended for the general information of financial advisers and wholesale clients only. In New Zealand: This document is intended for the general information of New Zealand wholesale investors only. This is not a regulated offer for the purposes of the Financial Markets Conduct Act 2013 (FMCA) and is only available to New Zealand investors who have certified that they meet the requirements in the FMCA for wholesale investors. Natixis Investment Managers Australia Pty Limited is not a registered financial service provider in New Zealand. In Latin America: Provided by Natixis Investment Managers S.A. In Chile: Esta oferta privada se inicia el día de la fecha de la presente comunicación. La presente oferta se acoge a la Norma de Carácter General N° 336 de la Superintendencia de Valores y Seguros de Chile. La presente oferta versa sobre valores no inscritos en el Registro de Valores o en el Registro de Valores Extranjeros que lleva la Superintendencia de Valores y Seguros, por lo que los valores sobre los cuales ésta versa, no están sujetos a su fiscalización. Que por tratarse de valores no inscritos, no existe la obligación por parte del emisor de entregar en Chile información pública respecto de estos valores. Estos valores no podrán ser objeto de oferta pública mientras no sean inscritos en el Registro de Valores correspondiente. In Colombia: Provided by Natixis Investment Managers S.A. Oficina de Representación (Colombia) to professional clients for informational purposes only as permitted under Decree 2555 of 2010. Any products, services or investments referred to herein are rendered exclusively outside of Colombia. This material does not constitute a public offering in Colombia and is addressed to less than 100 specifically identified investors. In Mexico: Provided by Natixis IM Mexico, S. de R.L. de C.V., which is not a regulated financial entity, securities intermediary, or an investment manager in terms of the Mexican Securities Market Law (Ley del Mercado de Valores) and is not registered with the Comisión Nacional Bancaria y de Valores (CNBV) or any other Mexican authority. Any products, services or investments referred to herein that require authorization or license are rendered exclusively outside of Mexico. While shares of certain ETFs may be listed in the Sistema Internacional de Cotizaciones (SIC), such listing does not represent a public offering of securities in Mexico, and therefore the accuracy of this information has not been confirmed by the CNBV. Natixis Investment Managers is an entity organized under the laws of France and is not authorized by or registered with the CNBV or any other Mexican authority. Any reference contained herein to "Investment Managers" is made to Natixis Investment Managers and/or any of its investment management subsidiaries, which are also not authorized by or registered with the CNBV or any other Mexican authority. In Uruguay: Provided by Natixis Investment Managers Uruguay S.A., a duly registered investment advisor, authorised and supervised by the Central Bank of Uruguay. Office: San Lucar 1491, Montevideo, Uruguay, CP 11500. The sale or offer of any units of a fund qualifies as a private placement pursuant to section 2 of Uruguayan law 18,627. The above referenced entities are business development units of Natixis Investment Managers, the holding company of a diverse line-up of specialised investment management and distribution entities worldwide. The investment management subsidiaries of Natixis Investment Managers conduct any regulated activities only in and from the jurisdictions in which they are licensed or authorised. Their services and the products they manage are not available to all investors in all jurisdictions. It is the responsibility of each investment service provider to ensure that the offering or sale of fund shares or third party investment services to its clients complies with the relevant national law.



The provision of this material and/or reference to specific securities, sectors, or markets within this material does not constitute investment advice, or a recommendation or an offer to buy or to sell any security, or an offer of any regulated financial activity. **Investors should consider** the investment objectives, risks and expenses of any investment carefully before investing. The analyses, opinions, and certain of the investment themes and processes referenced herein represent the views of the portfolio manager(s) as of the date indicated. These, as well as the portfolio holdings and characteristics shown, are subject to change. There can be no assurance that developments will transpire as may be forecasted in this material. Past performance information presented is not indicative of future performance.

Although Natixis Investment Managers believes the information provided in this material to be reliable, including that from third party sources, it does not guarantee the accuracy, adequacy, or completeness of such information. This material may not be distributed, published, or reproduced, in whole or in part.

All amounts shown are expressed in USD unless otherwise indicated.

This document may contain references to copyrights, indexes and trademarks that may not be registered in all jurisdictions. Third party registrations are the property of their respective owners and are not affiliated with Natixis Investment Managers or any of its related or affiliated companies (collectively "Natixis"). Such third party owners do not sponsor, endorse or participate in the provision of any Natixis services, funds or other financial products.

The index information contained herein is derived from third parties and is provided on an "as is" basis. The user of this information assumes the entire risk of use of this information. Each of the third party entities involved in compiling, computing or creating index information, disclaims all warranties (including, without limitation, any warranties of originality, accuracy, completeness, timeliness, non-infringement, merchantability and fitness for a particular purpose) with respect to such information.

There can be no assurance that developments will transpire as may be forecasted in this material. The analyses and opinions expressed by external third parties are independent and does not necessarily reflect those of Natixis Investment Managers. Although Natixis Investment Managers believes the information provided in this material to be reliable, including that from third party sources, it does not guarantee the accuracy, adequacy, or completeness of such information. May not be redistributed, published, or reproduced, in whole or in part.

Natixis Investment Managers serves financial professionals with more insightful ways to construct portfolios. Powered by the expertise of more than 20 specialized investment managers globally, we apply Active Thinking® to deliver proactive solutions that help clients pursue better outcomes in all markets. Loomis, Sayles & Company helps fulfill the investment needs of institutional and mutual fund clients worldwide. The firm's performance-driven investors integrate deep proprietary research and integrated risk analysis to make informed, judicious decisions. Loomis Sayles looks for value across traditional asset classes and alternative investments to pursue attractive, sustainable returns. Loomis Sayles is an affiliate of Natixis Investment Managers.

In the United States: Provided by Natixis Distribution, LLC, 888 Boylston St., Boston, MA 02199 for U.S. financial advisors who do business with investors who are not U.S. Persons (as that term is used in Regulation S under the Securities Act of 1933) or persons otherwise present in the U.S. It may not be redistributed to U.S. Persons or persons present in the U.S. Natixis Investment Managers includes all of the investment management and distribution entities affiliated with Natixis Distribution, LLC and Natixis Investment Managers S.A.